COMPARING OUT-MIGRATION FROM ARMENIA AND GEORGIA

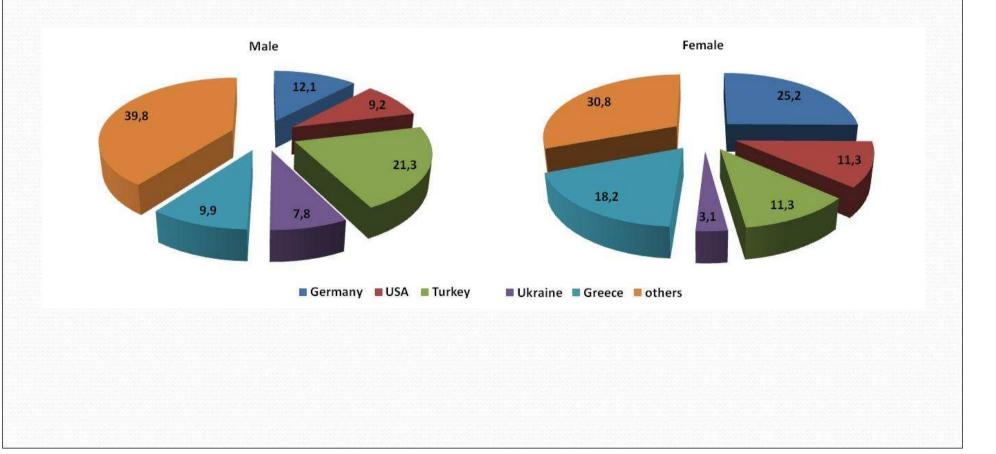


Dr. Irina Badurashvili Georgian Centre of Population Research

Moscow – April, 2010

GCPR

Countries of destinations of Georgian migrants (N=300)



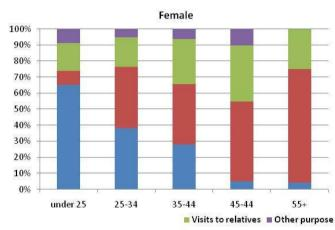
Profile of the total sample of returned migrants, percentages (n=500) and a comparison between the profile of migrants who have been for migration in Moscow (n=200) and those who have been "far abroad" (n=300)

	Total sample	Moscow	Other destinations	
Duration of migration				
Long term (more than 1 year)	36.4	39.5	34.4	
Medium term (6-12 months)	17.0	15.0	18.3	
Short term (less than 6 months)	46.6	45.5	47.3	
SEX				
Male	48.8	51.5	47.0	
Female	51.2	48.5	53.0	
AGE				
Under 20	2.2	1.0	3.0	
20-29	29.2	17.0	37.3	
30-39	28.8	25.5	31.0	
40-49	17.4	27.5	10.7	
50-59	15.4	20.0	12.3	
60-69	5.4	6.5	4.7	
70 and more	1.6	2.5	1.0	

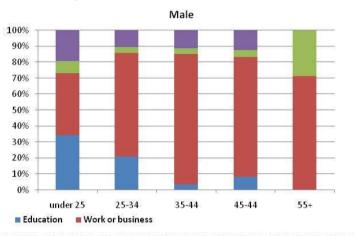
Profile of the total sample of returned migrants, percentages (n=500) and a comparison between the profile of migrants who have been for migration in Moscow (n=200) and those who have been "far abroad" (n=300)

	Total sample	Moscow	Other destinations
MARITAL STATUS			
Never married	31.0	26.0	34.3
Married	56.2	59.5	54.0
Widowed	6.8	6.5	7.0
Divorced	6.0	8.0	4.7
CHILDREN			
Yes	54.6	59.5	51.3
No	45.4	40.5	48.7
EDUCATION			
Secondary general or below	22.6	23.5	22.0
Secondary professional	15.6	19.5	13.0
Higher complete	61.8	57.0	65.0
ECONOMIC STATUS			
High (Rs with personal income over 300\$)	26.4	24.0	28.0
Average (Rs with personal income from 100\$ to 300\$)	20.6	22.0	19.7
Low (Rs without personal incomes or with income less than 100\$)	53.0	54.0	52.3

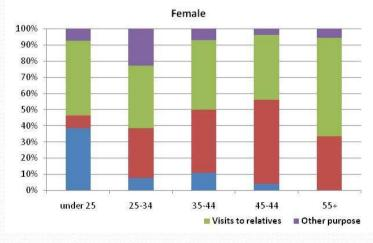
Proportional distribution of returnees in different age groups by the purpose of the most recent migration

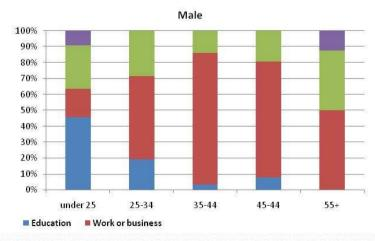


Returnees from "Far Abroad" (N=300)

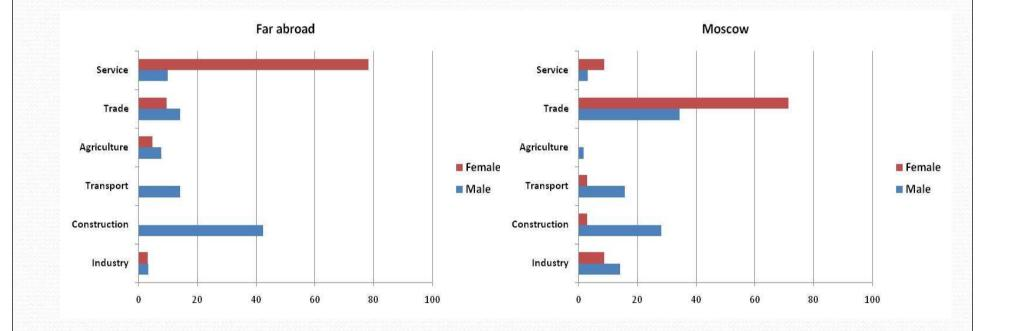


Returnees from Moscow (N=200)





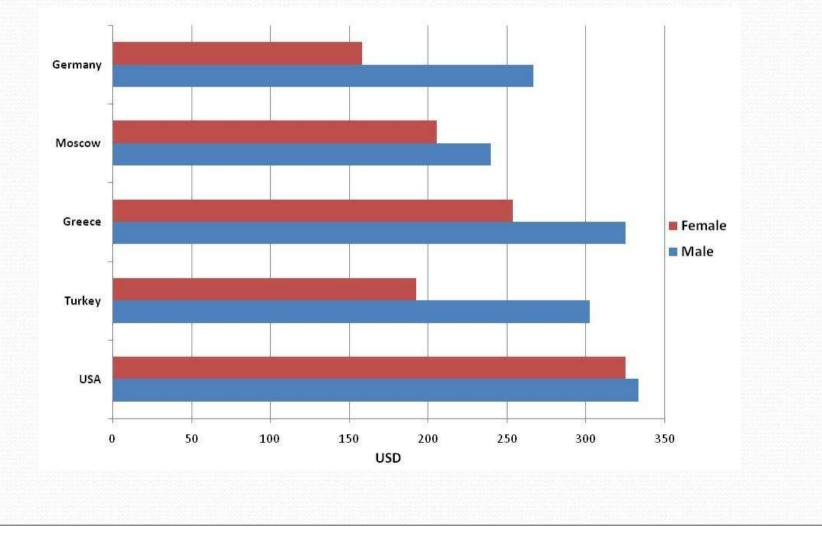
Spheres of Employment of Georgian migrants abroad



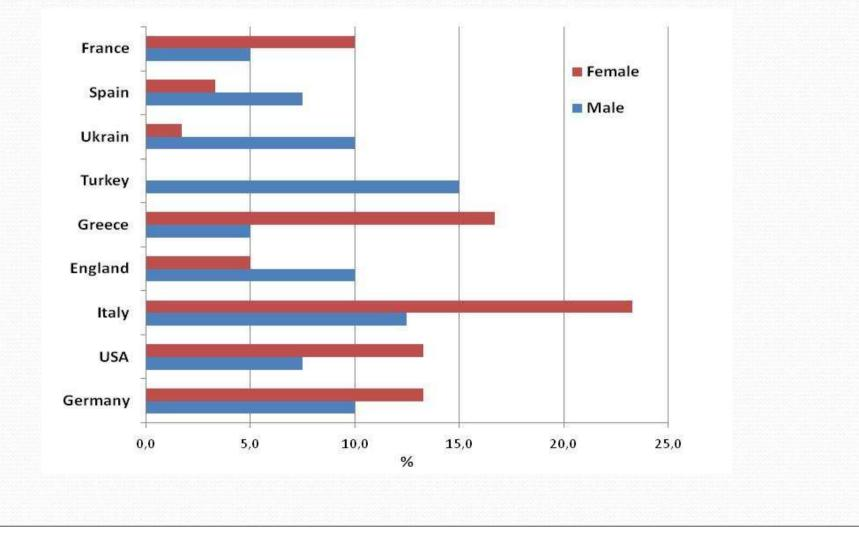
Proportional distribution of Georgian migrants by the size of monthly of remittances (%)

Sum in USD	Total		Moscow		Far abroad	
	Male	Female	Male	Female	Male	Female
Up to 100	14.4	29.5	16.3	29.6	12.9	29.4
100-200	30.6	26.9	36.7	37.0	25.8	21.6
200-300	28.8	25.6	26.5	18.5	30.6	29.4
300-500	13.5	10.3	12.2	7.4	14.5	11.8
500 and more	12.6	7.7	8.2	7.4	16.1	7.8

The average amount of monthly remittances of Georgian migrants



List of countries of destinations of potential migrants from Georgia



Structure of migration management in Georgia

